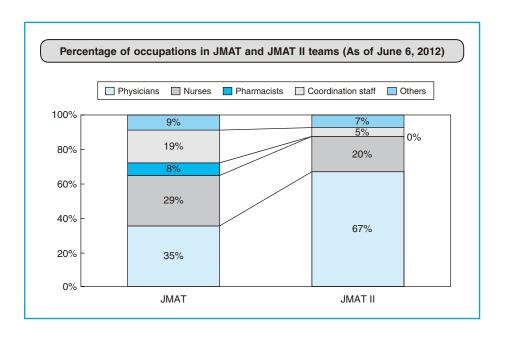
Reference Document

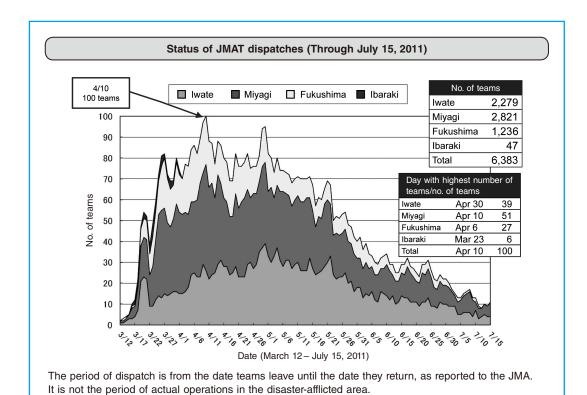
Status of JMAT and JMAT II Dispatches in Great East Japan Earthquake of 2011

Status of JMAT and JMAT II dispatches in Great East Japan Earthquake JMAT (Operations concluded on July 15, 2011) **Iwate** 405 teams JMAT Iwate 56 teams Miyagi 643 teams 1,396 teams dispatched Fukushima 275 teams Ibaraki 12 teams * Five teams from across other prefectures JMAT II (From July 16, 2011) As of June 6, 2012 Destination In action/finished Dispatch planned Iwate (Incl. JMAT Iwate) 379 teams 6 teams Miyagi 75 teams 2 teams Fukushima 88 teams 1 team Total 542 teams 9 teams

Number of JMAT and JMAT II members in Great East Japan Earthquake (As of June 6, 2012) (Incl. 9 preparing for dispatch) **JMAT** JMAT II Total 1,947 No. of team 1,396 551 Physicians 2,141 1,099 3,240 Nurses 1,771 323 2,094 No. of Pharmacists 456 5 461 registered Coordination staff 1,219 1,137 82 personnel Others 532 121 653 Total 1,630 7,667 6,037



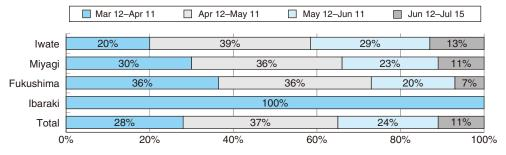
Status of JMAT dispatches (by prefecture) (Through July 15, 2011)															
		Iwate	Miyagi	Fukushima	Ibaraki	Multiple teams	Total			Iwate	Miyagi	Fukushima	Ibaraki	Multiple teams	Total
1	Hokkaido	33	41	3		1	78	25	Shiga			7			7
2	Aomori	25					25	26	Kyoto			13			13
3	Iwate	56					56	27	Osaka	29	1				30
4	Miyagi						0	28	Hyogo		39	7		2	48
5	Akita	56					56	29	Nara		25				25
6	Yamagata		9				9	30	Wakayama	7					7
7	Fukushima						0	31	Tottori		8				8
8	Ibaraki						0	32	Shimane		3				3
9	Tochigi	41	42	9			92	33	Okayama		32	1			33
10	Gunma	1	4				5	34	Hiroshima		9				9
11	Saitama	1	13	9	1		24	35	Yamaguchi		5				5
12	Chiba	49	15	2			66	36	Tokushima	1	18				19
13	Tokyo	20	46	21			87	37	Kagawa		1				1
14	Kanagawa		9				9	38	Ehime		11				11
15	Niigata		44				44	39	Kochi		5				5
16	Toyama	2		12			14	40	Fukuoka	10	13	33	2		58
17	Ishikawa		1	23			24	41	Saga		8		1		9
18	Fukui			1			1	42	Nagasaki			12			12
19	Yamanashi		2				2	43	Kumamoto		13	1	1		15
20	Nagano	12	9	2			23	44	Oita		5	1			6
21	Gifu			3			3	45	Miyazaki		19		1		20
22	Shizuoka	19		15			34	46	Kagoshima		8		6		14
23	Aichi		15	22			37	47	Okinawa	29					29
24	Mie	46	5	1			52	Oth	er organizations	24	165	77		2	268
						-			Total	461	643	275	12	5	1,396



Status of JMAT dispatches (Through July 15, 2011)

	No. of teams	Mar 12-Apr 11	Apr 12-May 11	May 12-Jun 11	Jun 12-Jul 15
Iwate	2,279	456	877	651	295
Miyagi	2,821	850	1,020	636	315
Fukushima	1,236	451	450	248	87
Ibaraki	47	47	0	0	0
Total	6,383	1,804	2,347	1,535	697

Total number of JMAT dispatches per month



The period of dispatch is from the date teams leave until the date they return, as reported to the JMA. It is not the period of actual operations in the disaster-afflicted area.